Technical data sheet

Cable tray SKS-Magic® 60, unperforated FS

Item number: 6059692





Unperforated cable tray with integrated quick fastening system. The usable length of the cable tray is 3,000 mm.

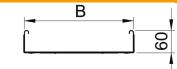
Continuous equipotential bonding is guaranteed without additional components.

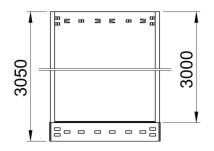


Master data

Item number	6059692
Description 1	Cable tray SKSMU
Description 2	unperforated, quick connector
Manufacturer	OBO
Dimension	60x200x3050
Colour	zinc
Material	Steel
Surface	Strip galvanized
Surface standard	DIN EN 10346
Smallest sales unit	3
Unit of quantity	Metre
Weight	404.786 kg
Weight unit	kg/100 m
CO Footprint (GWP) Cradle-to- Gate	9,4133 kg COe / 1 Meter







Length	3,050 mm
Width	200 mm
Height	60 mm
Plate thickness	1.5 mm
Dimension B	200 mm

Technical data sheet

Cable tray SKS-Magic® 60, unperforated FS

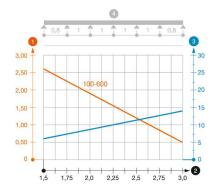
Item number: 6059692



Technical data

Connector version	Integrated connector
Mounting system fastening type	Floor Ceiling Wall
Walkable	no
Maintain electrical functions	no
With cover	no
Mounting perforation in base	no
NATO hole pattern	no
Usable cross-section	118 cm ²
Usable cross-section	11800 mm ²
Rustproof steel, pickled	no
Side perforation	no
Wide-span version	no
Load test type according to IEC 61537	Туре II
Usable length	3000 mm
Type of connector, cable support system	Click fastening





Insertable support spacings, min.	1.5 m
Insertable support spacings, max.	3 m
Support spacing 1.5 m	2.6 kN/m
Support spacing 2.0 m	1.9 kN/m
Support spacing 2.5 m	1.1 kN/m
Support spacing 3.0 m	0.55 kN/m

Load diagram, cable tray, type SKSMU 60

- Permitted cable tray/ladder load in kN/m without man load
- 2 Support width in m

1

- 3 Rail bend in mm at permitted kN/m
- Load scheme during testing
 - Load curve with cable tray/ladder width in mm
- Strut bend curve according to support width